TEAM RUBICON DISASTER RESPONSE

William



TEAM RUBICON

RUBICON

ORRAINE

2017 ANNUAL REPORT



further outside of their predicted alley than never before. Hurricanes









2017 OVERVIEW

Built to Serve. That refrain embodies the men and women who volunteer with Team Rubicon. It's the commitment to service that defines us, not the uniforms we wore or what our backgrounds are.

2017 OPERATIONS

OPERATION	LOCATION	DISASTER	ТҮРЕ	DEPLOYED	DEMOBILIZE
Operation Rushing River	Guerneville, CA	Flooding	Type 5	1/12/17	1/14/17
Operation Cold Brew	Portland, OR	Severe Weather	Type 5	1/12/17	1/13/17
Operation Emma Gale	El Paso, CO	Severe Weather	Type 5	1/13/17	1/15/17
Operation Gunsmoke	Ford, KS	Severe Weather	Type 4	1/19/17	1/27/17
Operation Iron Bird	Hattiesburg, MS	Tornado	Type 4	1/23/17	2/14/17
Operation Twisted Trunk	Hill County, TX	Tornado	Type 4	1/24/17	2/3/17
Operation Payette Forward	Payette County, ID	Severe Weather	Type 4	2/10/17	2/13/17
Operation Who Dat	New Orleans, LA	Tornado	Type 3	2/10/17	3/5/17
Operation Rappahannock Dragon	Tappahannock, VA	Hurricane/Typhoon	Type 4	2/25/17	2/26/17
Operation Witchduck	Virginia Beach, VA	Hurricane/Typhoon	Type 4	3/4/17	3/5/17
Operation Winding Water	Elko, NV	Flooding	Type 5	2/16/17	2/21/17
Operation Super Genius	San Jose, CA	Flooding	Type 4	2/26/17	3/6/17
Operation Same Cow	Perryville, MO	Tornado	Type 4	3/4/17	3/8/17
Operation Mountain Hero	Estill County, KY	Severe Weather	Type 4	3/3/17	3/12/17
Operation Scouts Honor	LaSalle County, IL	Tornado	Type 3	3/4/17	3/14/17
Operation Golden Spike	Box Elder County, UT	Flooding	Type 4	3/8/17	3/13/17
Operation Loyal Friend	Spalding County, GA	Tornado	Type 4	4/6/17	4/13/17
Operation Stone Hammer	Metcalfe County, KY	Tornado	Type 4	4/11/17	4/19/17
Operation Phone Home	Santa Clarita, CA	Flooding	Type 4	5/5/17	5/8/17
Operation Marsh Madness	Queens, NY	Hurricane/Typhoon	Type 5	4/29/17	4/30/17
Operation Burnt Tree III	Larimer County, CO	Wildfire	Type 4	6/3/17	6/4/17
Operation Trade Days	Canton, TX	Tornado	Type 4	5/5/17	5/15/17
Operation Strike it Rich	Eureka, MO	Flooding	Type 3	5/6/17	6/1/17
Operation Ozark Edge	Newton County, MO	Flooding	Type 3	5/7/17	5/15/17
Operation Joe Louis	Detroit, MI	Urban Blight	Type 4	5/7/17	5/22/17
Operation Sevier Woods	Sevier County, TN	Severe Weather	Type 4	5/7/17	5/18/17
Operation Smashing Pumpkin	Conway, MA	Tornado	Type 5	5/12/17	5/15/17
Operation Kingfisher	Cameron, WI	Tornado	Type 5	5/18/17	5/23/17
Operation Valley Run	Beulah, CO	Flooding	Type 4	5/19/17	5/22/17
Operation Wind River	Wind River Reservation, WY	Flooding	Type 4	5/20/17	5/24/17
Operation High Frequency	Twisp, WA	Wildfire	Type 4	5/26/17	6/18/17
Operation Thunderhead	Roane and Blount Countes, TN	Severe Weather	Type 4	6/3/17	6/15/17
Operation Little Lucille	Holmes and Montgomery Counties, MS	Tornado	Type 5	6/7/17	6/14/17
Operation Thunder Valley	Lakewood, CO	Wildfire	Type 5	6/20/17	6/24/17
Operation Tridge	Midland and Isabella Counties, MI	Flooding	Type 3	7/1/17	7/18/17

OPERATION	LOCATION	DISASTER	ТҮРЕ	DEPLOYED	DEMOBILIZED
Operation Northern Forks	Onieda County, NY	Flooding	Type 5	7/10/17	7/17/17
Operation Sullivan's Run	Butler County, PA	Flooding	Type 5	7/10/17	7/18/17
Operation Flag City	Findlay, OH	Flooding	Type 5	7/18/17	7/23/17
Operation Stone Face	Grafton County, NH	Flooding	Type 5	7/21/17	7/23/17
Operation Fox Yeah	Racine, Kenosha, Walworth Counties, WI; Lake and McHenry Counties, IL	Flooding	Туре 3	7/21/17	8/14/17
Operation Always Heard	Middletown Borough, PA	Flooding	Type 4	7/28/17	8/3/17
Operation Wheelove	Wheeling, WV	Flooding	Type 5	7/28/17	7/31/17
Operation Sugarhouse Rock	Salt Lake City, UT	Flooding	Type 5	8/4/17	8/5/17
Operation Fearless Mary	Grand Rapids, MI	Other	Type 4	9/2/17	9/11/17
Operation Hardscrabble	Wetmore/Greenwood, CO	Flooding	Type 5	8/18/17	8/21/17
Operation Bredo Rising	Nederland, CO	Wildfire	Type 4	9/7/17	9/11/17
Operation Shallow Draft	Harris and Surrounding Counties, TX	Flooding	Type 4	8/28/17	9/5/17
Operation Hard Hustle	Harris and Surrounding Counties, TX	Hurricane/Typhoon	Type 1	8/29/17	12/1/17
Operation Trigger 2	Omaha, NE	Urban Blight	Type 5	9/21/17	9/25/17
Operation Sawgrass - Clay County	Clay County, FL	Hurricane/Typhoon	Type 4	9/18/17	10/6/17
Operation Sawgrass - Brevard County	Brevard County, FL	Hurricane/Typhoon	Type 4	9/18/17	9/30/17
Operation Sawgrass - Collier County	Collier County, FL	Hurricane/Typhoon	Type 4	9/18/17	9/25/17
Operation Sisserou Summons	Sisserou, Dominica	Hurricane/Typhoon	Type 2	9/25/17	10/15/17
Operation Coqui Calling	Puerto Rico	Hurricane/Typhoon	Type 2	9/30/17	12/1/17
Operation Great Pumkin	Sanoma/Napa, CA	Wildfire	Type 4	10/19/17	11/6/17
Operation Flagship City	Erie, PA	Severe Weather	Type 4	11/9/17	11/19/17
Operation River Driver	Carroll/Coos, NH	Flooding	Type 5	11/10/17	11/12/17
Operation Crooked River	Ashtabula, OH	Tornado	Type 5	11/10/17	11/12/17
Operation Here I Yam	Davidson, TN	Tornado	Type 5	11/24/17	11/30/17
Operation Hard Stop	Mariposa, CA	Wildfire	Type 5	12/8/17	12/10/17
	San Diego, CA	Wildfire	Type 5	12/14/17	12/17/17
Operation Old Breed	Sun Diego, Ort				
Operation Old Breed II	San Diego, CA	Wildfire	Type 4	12/20/17	1/2/18
•		Wildfire Wildfire	Type 4 Type 5	12/20/17 12/22/17	1/2/18 12/31/17

61 total operations

4,267 volunteers deployed

806 new volunteer leaders

> 2,106 residents served

29,008 new volunteers




2017 IN NUMBERS

19,822 trainings completed 64,299 training hours

217,745 hours in the field





HURRICANE HARVEY TEXAS COAST | AUGUST 28-DECEMBER 01, 2017

DISASTER SCOPE

Hurricane Harvey, to this day, still remains one of the costliest storms on record. Causing more than \$125 billion in damage across Houston and Southeast Texas. The catastrophic flooding impacted tens of thousands of families and required extensive rescue efforts throughout the Houston area.

CONCEPT OF OPERATIONS

In a first for the organization, Team Rubicon deployed floodwater rescue teams to Houston, rescuing survivors and animals trapped by the rising waters. Once the floodwaters had receded, thousands of Team Rubicon Greyshirts deployed to the city to assist impacted families, and help them recover from the hurricane.



VOLUNTEER STORY: JEN OH, AIR FORCE VETERAN

Texas and Florida were two places that I called home while I was in the Air Force. Texas was always so welcoming to me, and I didn't even think twice when the storm hit. I knew I had to come and help. I miss the veteran community-I was looking for something to belong to again after business school, and the promise of having a meaningful experience again drew me in. After seven years of serving around the world, the opportunity to serve Americans, IN America, was awesome. I've never been so dirty, and so satisfied. It's a lot of hard work, but it totally satisfied my soul. Teamwork, leadership and community: Team Rubicon does it best.

OUTCOMES

72 Survivors Rescued

54 **Animals Rescued**

446 Structures Searched

2,155 Members Deployed

> 1,011 **Families Served**

120,810 Volunteer Hours

\$3.3M In Volunteer Labor Provided

#HR4HR

T-Mobile, the Uncarrier, stepped up to the plate and helped Team Rubicon serve those affected by Hurricanes Harvey, Irma, and Maria with the launch of #HR4HR. This was an integrated campaign that ran during the 2017 MLB Post Season. By donating for each home run hit and for every tweet using #HR4HR, T-Mobile raised more than \$4.1 M for Team Rubicon's hurricane response efforts.

T • • Mobile •



HURRICANE IRMA

FLORIDA | SEPTEMBER 18-OCTOBER 6, 2017

DISASTER SCOPE

Just after Hurricane Harvey made landfall, Hurricane Irma formed as a Category 5 hurricane, one of the strongest on record in the open Atlantic. In a few short days, it made landfall over Florida as the most intense hurricane to hit the US since Hurricane Katrina in 2005.

CONCEPT OF OPERATIONS


Volunteers from throughout the Southeast deployed to communities across Florida to help homeowners recover from Irma. Teams removed storm debris, launched chainsaw operations to remove damaged trees, and provided home repair for residents in the neighborhoods of Jacksonville, Melbourne, Naples, and Immokalee. OUTCOMES

178 Members Deployed

> **92** Families Served

4,999 Volunteer Hours

\$169.2k In Volunteer Labor Provided





HURRICANE MARIA PUERTO RICO | SEPTEMBER 30-DECEMBER 01, 2017

DISASTER SCOPE

Still recovering from Hurricane Irma that had made landfall just a few weeks earlier, Puerto Rico was hit by Hurricane Maria, one of the worst natural disasters on record to affect the island. Making landfall in the southeast of the island, Maria left a path of destruction as it moved northwest, destroying homes, causing long-term blackouts, and preventing access to shelter, clean water, and medical care.

CONCEPT OF OPERATIONS

Volunteers deployed to San Juan and the surrounding communities to provide medical care and supplies to those in need. Teams focused on clearing roadways for emergency personnel and removing debris from key water tributaries to ensure that a constantly flow of fresh and clean water was maintained throughout the rescue and recovery efforts.

VOLUNTEER STORY: KEVIN LEESER, RN

"Providing medical assistance in Puerto Rico has been the most profound experience I've had-not just as a TR member, but as a professional registered nurse. The depth of professionals that were flown into the forward operating base was beyond compare."



OUTCOMES

229 Members Deployed

2,592 **Patients Assisted**

18 | TEAM RUBICON ANNUAL REPORT

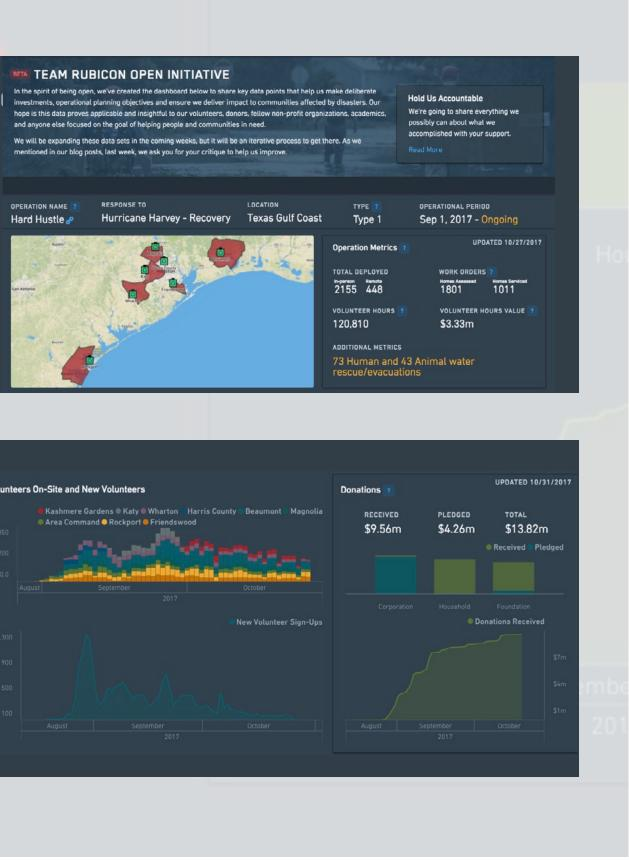
TRANSPARENCY AND IMPACT


OPEN INITIATIVE

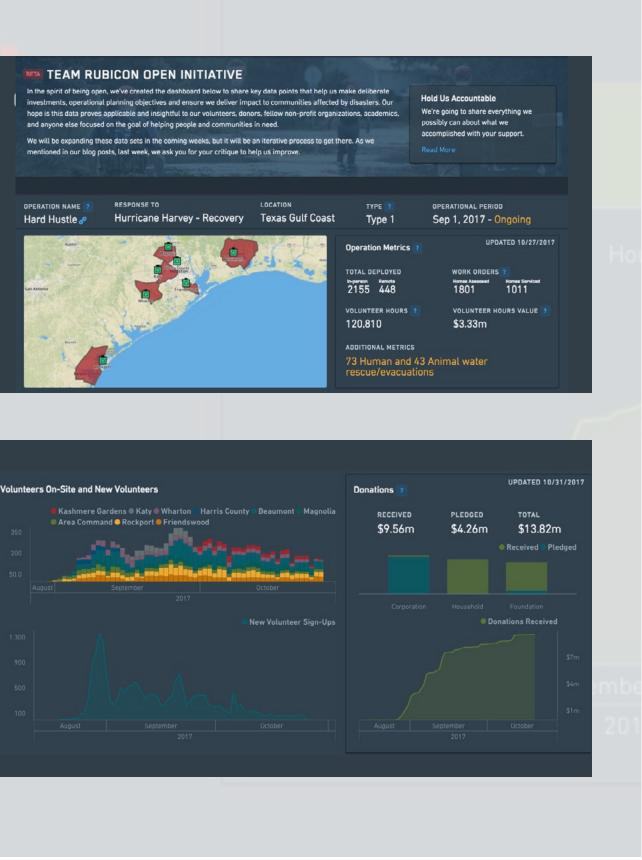
In the spirit of being open, we created the Open Initiative, a digital data dashboard specifically designed to pave a new pathway for sharing key metrics from our organization. This innovative platform shares everything related to financial support and impact, to things like membership growth and operational statistics with the main goal of helping us make informed and deliberate investments, draft operational planning objectives, and ensure that we deliver to the communities affected by disasters.

Our hope is this data proves applicable and insightful to our volunteers, donors, fellow non-profit organizations, academics, and anyone else focused on the goal of helping people and communities in need.

To learn more about the Open Initiative and to take a look under the hood, visit TeamRubiconUSA.org/Open





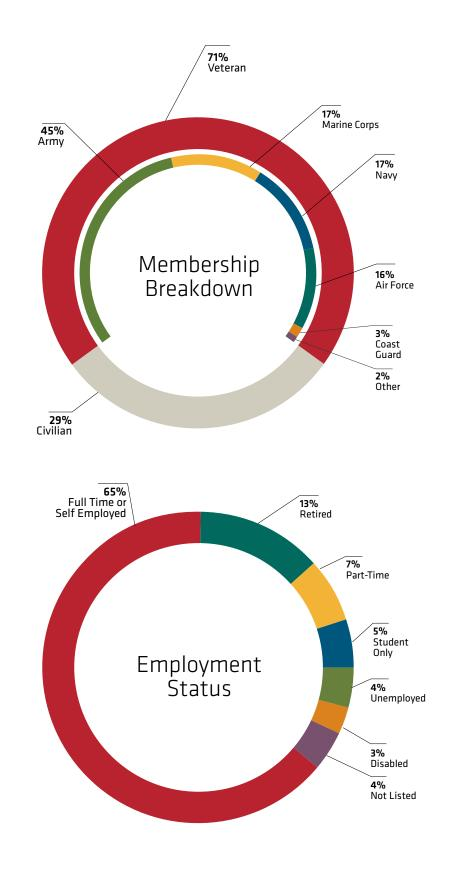


Membership Impact Survey Results

TR volunteers received the annual impact survey in August, and a total of 2,319 (9.5%) of 24,359 recipients responded. The survey measured resilience, wellbeing, and components that make up an "enriched life," as well as TR-specific questions to measure volunteers' sense of purpose, community, and identity.

> 72,900 Total Volunteers

4,450 Volunteers Deployed In 2017



68% of veterans responding deployed to war effected areas during their time in service

27% of veterans responding report Post-Traumatic Stress Disorder from their time in service

PURPOSE

95%

feel a sense of purpose when participating in disaster response.

63%

feel they are contributing to a greater purpose.

COMMUNITY

92%

feel a sense of community when participating in disaster response.

28%

are more active in the community and proudly serve as a civic leader.

IDENTITY

86%

feel a sense of identity when participating in disaster response.

24%

have leveraged new skills for current or new employment opportunities.









REBUILD

300 CITIES

2018 OBJECTIVES

Thanks to the generosity of our donors and supporters following Hurricane Harvey, Team Rubicon has been able to step into the long-term recovery arena. Beginning with a commitment to rebuild 100 homes affected by Hurricane Harvey, our rebuild operations will continue expand in Florida and Puerto Rico in 2018.

INTERNATIONAL OPERATIONAL CAPABILITIES

While international operations have always been a capability of Team Rubicon's, 2018 will see us recommit our efforts to the international humanitarian space, as we explore new opportunities to serve more communities in need.

There are roughly 300 cities across the US with populations greater than 100,000. Our goal is to recruit more Team Rubicon members within each of these cities in order for us more effectively train, engage, and deploy volunteers when disaster strikes.

TEAM RUBICON + AT&T

AT&T generously provided \$1.4 million to support the relief and recovery efforts for communities affected by Hurricanes Harvey, Irma, and Maria. Simply not willing to wait for the next disaster to strike to take action, AT&T invested in Team Rubicon's growth at the local level, focusing on building stronger, more resilient cities across the country. Thanks to AT&T's commitment to resiliency, places like Detroit and Virginia are now home to more Team Rubicon members than ever before, leaving these communities better prepared to respond to disaster, whether it strikes in their backyard or on the other side of the world.





SUPPORT AND BACKING

CORPORATE & FOUNDATION SUPPORT

Running dozens of disaster relief operations around the country and the world is no easy business, especially when many disasters fail to receive the coverage and financial support required for a quick response. We wouldn't have been able to do it without the support of the following corporations and organizations.

MLB

Abertis Fundacion Adolph Coors Foundation American Express Foundation AT&T Foundation Balyasny Asset Management (BAM Funds) Bank of America BlackRock Bob Woodruff Foundation Born This Way Foundation Carbaugh Family Fund Carhartt Dell Giving Farmers Insurance Ford Motor Company Goldman, Sachs & Co. Google Harry and Jeanette Weinberg Foundation, Inc. J.A. and Kathryn Albertson Foundation Jack Links Kendeda Fund Kirkland & Ellis LLP May & Stanley Smith Charitable Trust Mercury One, Inc. Microsoft

Palantir Parsons Xtreme Golf (PXG) **Prudential Foundation** PwC Charitable Foundation San Manuel Band of Mission Indians Schmidt Family Foundation Silicon Valley Community Foundation Soundtoys Starbucks Steven & Alexandra Cohen Foundation The Ahmanson Foundation The Brin Wojcicki Foundation The Cupid Foundation The Dow Chemical Company The Home Depot Foundation The Marcus Foundation, Inc. T-Mobile Travelers University of Kentucky Athletics USAA Federal Savings Walmart Wounded Warrior Project



CONDENSED STATEMENT of FINANCIAL POSITION as of DECEMBER 31, 2017 (audited)

Total Assets	\$ 27,655,998
Total Liabilities	\$ 1,270,354
Net Assets	
Unrestricted	14,543,028
Temporarily Restricted	11,842,616
Total Net Assets	26,385,644
Total Liabilities & Net Assets	\$ 27,655,998

STATEMENT OF ACTIVITIES for the YEAR ENDING DECEMBER 31, 2017 (audited)

	UNRESTRICTED	TEMPORARILY RESTRICTED	TOTAL
Revenue, Public Support & Other Income			
Contributions and Grants	\$ 17,896,839	\$ 18,813,091	\$ 36,709,930
In-kind Contributions	4,824,188		4,824,188
Special Events, Net	804,469		804,469
Other Income	(113,642)		(113,642)
Investment Income, Net	88,702		88,702
Net Assets Released from Purpose Restrictions	8,693,453	(8,693,453)	
Total Revenue, Public Support and Other Income	32,194,009	10,119,638	42,313,647
Expenses			
Program Services	17,605,082		17,605,082
Management & General	1,621,082		1,621,082
Fundraising	1,813,074		1,813,074
Total Expenses	21,039,238		21,039,238
Change In Net Assets	11,154,771	10,119,638	21,274,409
Net Assets, Beginning of the Year	3,388,257	1,722,978	5,111,235
Net Assets, End of the Year	\$ 14,543,028	\$ 11,842,616	\$ 26,385,644

6171 West Century Blvd, Suite 310 Los Angeles, CA 90045 (310) 640-8787 www.TeamRubiconUSA.org

